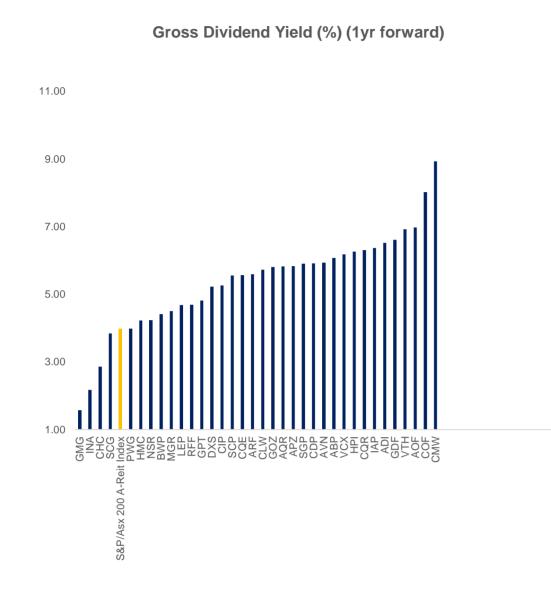
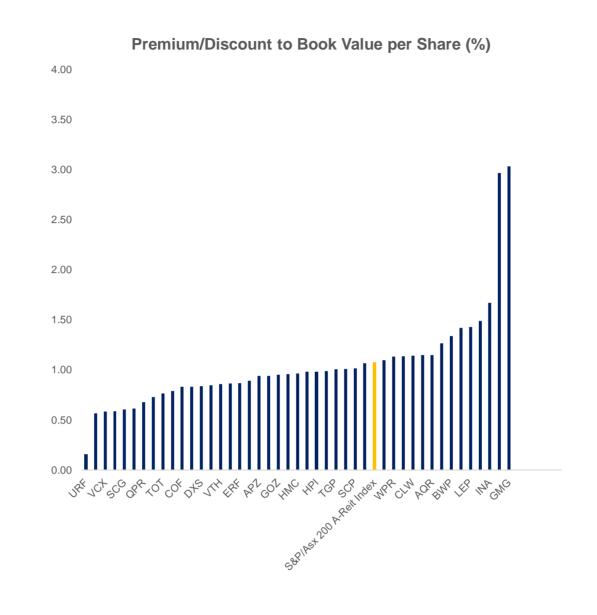


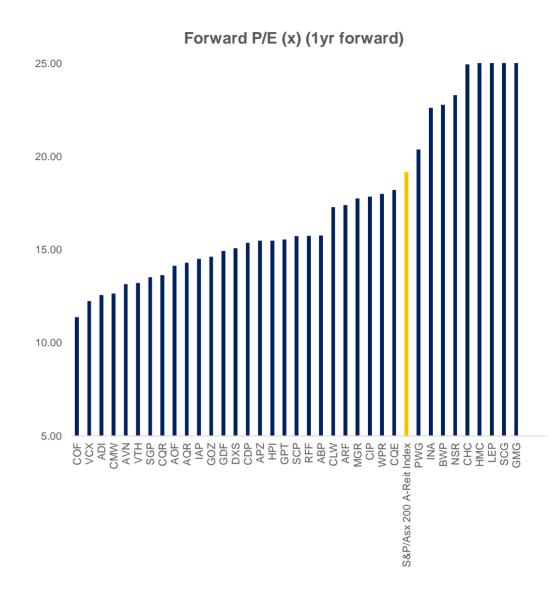
Property Australian			Market	% of		Dro Tax	Prem/ (disc) to	12 Mth Dividend	Est. Dividend Yield		Caarina		Othor	lotrics				Shara Brie		
Control Cont	ASY	Company Name		% of	Drice	Pre-Tax								Drice to						
Property - Justice Propert		Company Name		IOlai							· · · · · ·					1 Vears				10 Years
ABP Absward Praget Updogs 1, \$1,000 S 2,249 Z 20 329 (14.04 0.19 Upd 20.07 S 2.07 Upd 20.07 Upd		ıstralia	ΑψΠ		ΑψШ	ΑψΙΙΙ	(70)	ΑΟΟΨ	(70)	(70)	(70)	TINTWD	2 11(1)(1)	Orial C (\psi)	DOOK (X)	i icais	J I Cai S	J I Cai S	r rears	TO TCAIS
AGJ Applicatives in the proper planes of the proper			1,930.55	2.24%	2.90	3.37	(14.04)	0.19	6.07	6.31	28.57	15.76	15.43	3.43	0.85	(27.14)	(24.68)	(9.66)	28.82	30.85
APP AMP AMP AMP AMP AMP AMP AMP AMP AMP	AGJ															, ,	` ,	· · ·		(77.78)
APZ Agend Group Cup 12 75 19 19 19 12 1-94	AOF	_	350.09		2.15	2.72	(20.94)	0.15	6.98	7.07		14.14	13.52	` '	0.79	` ,	(6.11)		1.18	` '
AFF Areas Not Morn Corp 1,0710 1,0700 281 225 1527 0.88 550 550 1560 15-77 17-70 15-50 15-00 15-	APW	Aims Property Securities Fun	62.37	0.07%	1.39	2.46	(43.40)	0.02	n/a	n/a	(1.55)	n/a	n/a	2.46	0.57	(2.80)	(14.20)	11.20	98.57	85.13
AMP Membre Charge Miles	APZ	Aspen Group	129.75	0.15%	1.12	1.18	(5.85)	0.06	5.83	6.37	22.04	15.49	14.48	1.15	0.94	(4.70)	4.21	(20.36)	(34.41)	(71.56)
Burkewal Inf				1.03%		2.26	15.27	0.18								(10.92)				
Sept Sept Page		•	•						5.92	7.02		13.15				. ,				
Bucksal Primore Primore 1246 0.25% 145 147 0.17% 0.17% 0.18 0											,					,	,			
Company Comp		•																		
Column C							` ,													
CIP C Centrum Inchastra Refet 1,444, 9 1,914 3,25 2,79 15,75 0,18 5,26 3,26 2,78 1,29 1,25 1,10 0,09 23,26 3,77 0,12 3,837 1,12 1,14 1,13 3,13 1,13 1,14		' '					_ ` '									_ ,	` ,	_ ` ,	` '	,
CLW Charms Hall Long Wisher Risk 2,833,86 3,096 5,10 4.47 14,12 0.29 5,73 6,00 26,56 17,29 16,56 4.47 11,16 11,86 23,53 3,101 3,		•	,																	
Company Comp			•													· · ·				
Chara Char		•	,													,				
ARR																, ,	, ,			
Corner Informat Parish			,				,											, ,		
DNS DNS DNS DNS DNS SPACE 11.44% 9.02 11.75 16.23 0.53 0.53 0.54 0.53 0.54 0.54 0.54 0.54 0.54 0.55 0.54 0.54 0.54 0.55 0.54 0.54 0.55 0.54 0.54 0.55 0.54 0.54 0.55 0.54 0.54 0.55 0.54 0.54 0.55 0.54 0.54 0.55 0.54 0.55 0.54 0.55 0.54 0.55 0.55 0.54 0.55 0.55 0.54 0.55 0.55 0.54 0.55		•																		
EFF Elsinor Resial Property Fund 1131/8 0.13% 0.88 1.02 (1.53 %) 0.85 0.05			,				` ,										` '	,	, ,	
Colfe- Claride Friedrig Ministry 991.02 1.5% 2.7% 2.2% 5.89 0.16 5.5% 5.5% 5.5% 18.7% 18.21 16.9% 2.9% 0.94 2.72% 0.43 35.47 7.5% 295.34 0.00		Elanor Retail Property Fund	•				, ,									_ `	_ ` ′			(34.81)
GOM	CQE		991.02	1.15%				0.16	5.56		16.87	18.21			0.94					
Seminar Coordinar Coordi	GDF	Garda Property Group	202.04	0.23%	1.09	1.56	(30.07)	80.0	6.61	7.16	37.20	14.93	12.67	1.77	0.62	(25.09)	(6.50)	12.11		9.86
GOZ Growthpoint Propenties Austral 2,685.97 3,12% 3,48 3,66 (4,94) 0,22 4,58 0 5,58 0,259 15,67 3,37 3,348 9,68 15,67 3,438 9,58 13,45 2,85 3,58 0,67 13,00 1,00 1,00 1,00 1,00 1,00 1,00 1,0						1.30	(14.69)	0.08									` '			
Part Cipt Group 7,80.16 9,12% 4,03 5,52 26,84 0,23 4,81 5,86 25,09 15,66 13,75 5,64 0,73 (34,89) (18,91) (13,89) 9,81 34,33 4,81 4,		•					223.96	0.30												
HPL Holde Property Knewsthersts 48 80.44 0.57% 3.10 3.15 (1.52) 0.20 6.26 6.81 38.68 15.50 14.98 3.01 0.98 (3.43) (2.21) 19.23 47.62			•													• • •				
Home Conscritum			,																	
ADI More Industria Relit							• •									` '	, ,			
Image Imag																				
NA Ingenia Communities Group 1,890,99 1,84% 4,84 2,87 68,58 0,10 2,77 2,62 7,34 22,62 19,52 2,90 1,67 15,24 79,82 91,21 73,33 997,82		•														_ ` /				
LEP Ale Property Group B44.65 0.98% 4.27 2.98 4.29 0.21 4.68 4.71 46.68 26.69 20.83 2.99 1.13 (19.59 9.15) 9.77 62.36 108.29 LTN Lantam Hotal Group Ltd n/a 0.00% n/a n/a n/a n/a n/a n/a n/a n/a n/a 0.00% n/a		, ,														,				
LTM Lartern Hotel Group Ltd Mra 0,00% n/a n/a n/a 0,000 n/a n/a n/a n/a n/a 0,000 n/a																				
MGR Mirvac Group 8,741.38 10.16% 2.22 2.54 (12.73) 0.09 4.50 4.91 28.50 17.76 1.42 2.58 0.86 (29.30) (3.90) 26.86 28.32 66.29 PWG Primewest Group Ltd 377.07 0.44% 1.08 n/a n/a 0.03 3.98 4.72 (66.42) 20.38 17.70 n/a 8.00 8																				
NSR National Storago Reit 1,888.00 2.21% 1.87 1.66 12.68 0.08 4.24 4.45 30.57 23.31 22.20 1.70 1.10 2.19 24.47 27.81 95.63 95.63 PWG Primewest Group Ltd 377.07 0.44% 1.08 n/a n/a 0.03 3.98 4.72 (66.42) 20.38 11.70 n/a n/a n/a n/a 1.49 8.00 8.00 8.00 8.00 8.00 8.00 8.00 8.0		· •																` ,	` '	` ,
PMG Primewest Group Ltd 377.07 0.44% 1.08 n/a n/a 0.03 3.98 4.72 (66.42) 20.38 17.70 n/a n/a 1.40 8.0		•	•														,			
RFF Rural Funds Group 815.44 0.95% 2.41 1.30 84.80 0.11 4.69 4.85 34.66 15.75 16.07 1.94 1.49 36.16 16.32 101.40 240.98 240.98 RNY Rry Property Trust n/a 0.00% n/a n/a n/a n/a n/a n/a 0.05 n/a n/a 10.44 89.285 96.95 96.95 SCP Scortres Group 11.477.47 13.33% 2.21 n/a 0.11 3.85 7.01 36.77 28.33 13.31 3.36 0.60 42.99 44.89 (28.25) (2.25) 2.22 1.55 0.13 5.56 6.13 27.48 15.73 14.42 2.22 1.02 (16.97) 3.43 14.80 4.85 60.71 33.35 13.53 13.53 12.81 3.85 1.07 (12.21) (5.75) 5.40 2.76 4.33 14.42 2.22 1.02 (17.34) 4.33 4.83 14.34 </td <td></td>																				
RNY Rny Property Trust		·									,									
SCG Scentre Group 11,470,74 13,33% 2.21 n/a n/a 0.11 3.85 7.01 36.77 28.33 13.31 3.69 0.60 (42.89) (45.6) (44.89) (28.25) (28.25) SCP Shopping Centres Australasia 2,422.9 2.81% 2.25 2.22 1.55 0.13 5.56 6.13 27.48 15.73 14.42 2.22 1.02 (16.75) 5.40 2.76 4.33 GGP Stockland 9.870.30 11.37% 4.10 3.77 8.63 0.24 0.90 0.88 2.72 0.04 n/a n/a (131.39) n/a n/a 1.21 1.01 (20.35) (11.60 (14.29) 34.33 (18.18) TOT 360 Capital Reit 120.06 0.14% 0.88 2.72 0.04 n/a	RNY	·																		(94.95)
SGP Stockland 9,787.03 11.37% 4.10 3.77 8.63 0.24 5.90 6.27 33.35 13.53 12.81 3.85 1.07 (12.21) (5.75) 5.40 2.76 4.33 TGP 360 Capital Group Ltd 206.57 0.24% 0.90 0.88 2.72 0.04 n/a n/a (13.139) n/a n/a 1.21 1.01 (20.35) (11.76) (14.29) 34.33 (48.18) VCX Vicinity Centres 6,191.09 7.19% 0.33 (41.66) 0.08 6.18 7.57 27.57 12.25 11.33 2.33 0.58 (47.29) (48.48) (51.94) (42.37) 55.40 VIVI Viriative Centres 6,191.09 7.19% 0.78 0.67 1.16 0.05 6.92 7.44 36.68 13.22 11.33 2.33 0.58 (47.29) (48.48) (51.94) (42.37) 55.47 7.47 1.10 0.86 1.32 1.41 0.05	SCG	Scentre Group	11,470.74	13.33%	2.21	n/a	n/a	0.11	3.85	7.01	36.77	28.33	13.31	3.69	0.60	(42.89)		•		, ,
TGP 360 Capital Group Ltd 206.57 0.24% 0.90 0.88 2.72 0.04 n/a n/a (131.39) n/a n/a 1.21 1.01 (20.35) (11.76) (14.29) 34.33 (18.18) TOT 360 Capital Reit 120.06 0.14% 0.87 1.13 (23.55) 0.08 n/a n/a 99.89) n/a n/a 1.13 0.76 (26.69) (27.92) (17.87) (29.04) (29.04) VCX Vicinity Centres 6,191.09 7.19% 1.36 2.33 (41.66) 0.08 6.18 7.57 27.57 12.25 11.33 2.33 0.58 (47.29) (48.48) (51.94) (29.04) VCX VICINITY Centres 6,191.09 7.19% 0.06 0.08 6.18 7.57 27.57 12.25 11.23 0.91 0.86 (13.33) (22.00) (22.00) (22.00) (22.00) (22.00) (22.00) (22.00) (22.00) (22.00) (22.00) (22.00) (22.0		Shopping Centres Australasia	2,422.29	2.81%	2.25	2.22	1.55	0.13		6.13		15.73				(16.97)	(3.43)	14.80	45.63	
TOT 360 Capital Reit 120.06 0.14% 0.87 1.13 (23.55) 0.08 n/a n/a (99.89) n/a n/a n/a 1.13 0.76 (26.69) (27.92) (17.87) (29.04) (29.04) VCX Vicinity Centres 6,191.09 7.19% 1.36 2.33 (41.66) 0.08 6.18 7.57 27.57 12.25 11.33 2.33 0.58 (47.29) (48.48) (51.94) (42.37) 55.81 VTH Vitalharvest Freehold Trust 144.30 0.17% 0.78 0.67 1.16 0.05 6.92 7.44 36.68 13.22 12.38 0.91 0.86 (13.33) (22.00) (22.00) (22.00) (22.00) WPR Waypoint Reit 2,119.56 2.46% 2.70 n/a n/a 0.15 5.56 5.93 31.39 18.00 16.88 2.38 1.13 (9.40) 25.58 5.47 5.47 5.47 Froeptry - Global Capital Proper Global Capital Proper Base Section 12 Proper Global Capital Proper Base Section 12 Proper Global Capital Proper Base Section 13 Proper Global Capital Prope Section 14 Prope Section 14 Proper Global Capital Proper Global Capital Prope Section 14 Proper Global Capital Proper Global Capital Prope Section 14 Proper Global Capital Prope			•							6.27		13.53					, ,			
VCX Vicinity Centres 6,191.09 7.19% 1.36 2.33 (41.66) 0.08 6.18 7.57 27.57 12.25 11.33 2.33 0.58 (47.29) (48.48) (51.94) (42.37) 55.81 VTH Vitalharvest Freehold Trust 144.30 0.17% 0.78 0.67 1.16 0.05 6.92 7.44 36.68 13.22 12.38 0.91 0.86 (13.33) (22.00)																	,			(18.18)
VTH Vitalharvest Freehold Trust 144.30 0.17% 0.78 0.67 1.16 0.05 6.92 7.44 36.68 13.22 12.38 0.91 0.86 (13.33) (22.00)		•					,										,	, ,	, ,	
WPR Waypoint Reit 2,119.56 2.46% 2.70 n/a n/a 0.15 5.56 5.93 31.39 18.00 16.88 2.38 1.13 (9.40) 25.58 5.47 5.47 5.47 Property - Global QPR Quattro Plus Real Estate 60.26 0.07% 0.75 1.11 0.68 n/a n/a 45.51 n/a n/a 1.11 0.68 (22.28) 50.00 (90.13) (97.62) (99.51) URF Us Masters Residential Prope 82.82 0.10% 0.22 n/a n/a n/a n/a 51.38 n/a		•	,				,									•	,	` ,		
Property - Global QPR														` ,						
QPR Quattro Plus Real Estate 60.26 0.07% 0.75 1.11 0.68 n/a n/a 45.51 n/a n/a 1.11 0.68 (22.28) 50.00 (90.13) (97.62) (99.51) URF Us Masters Residential Prope 82.82 0.10% 0.22 n/a n/a n/a n/a 51.38 n/a n/a 0.84 0.16 (68.38) (87.92) (90.00) (87.67) (86.28) URW Unibail-Rodamco-Westfiel/Cdi 9,249.96 10.75% 3.34 n/a n/a 0.27 7.92 11.54 45.37 4.99 4.61 n/a n/a (69.80) (77.29) (71	2,119.56	2.46%	2.70	n/a	n/a	0.15	5.56	5.93	31.39	18.00	16.88	2.38	1.13	(9.40)	25.58	5.47	5.47	5.4/
URF Us Masters Residential Prope 82.82 0.10% 0.22 n/a n/a n/a n/a 51.38 n/a n/a 0.84 0.16 (68.38) (87.92) (90.00) (87.67) (86.28) URW Unibail-Rodamco-Westfiel/Cdi 9,249.96 10.75% 3.34 n/a n/a 0.27 7.92 11.54 45.37 4.99 4.61 n/a n/a (69.80) (77.29)			60.26	0.070/	0.75	1 11	0.60	n/o	n/a	n/a	<i>15 51</i>	n/o	n/o	1 11	0.69	(22.20)	50.00	(00.42)	(07.62)	(00.51)
URW Unibail-Rodamco-Westfiel/Cdi 9,249.96 10.75% 3.34 n/a n/a 0.27 7.92 11.54 45.37 4.99 4.61 n/a n/a (69.80) (77.29)																, ,				
Australian Indices AS52 S&P/Asx 300 Index 6,159.74 3,985.00 1.55 n/a 3.10 3.62 21.65 18.59 n/a 1.27 (7.29) 5.40 18.07 17.61 31.25 AS38 S&P/Asx Small Ords Index 2,895.30 7,825.34 0.37 n/a 2.51 2.97 26.90 22.46 n/a 0.35 0.45 11.84 40.51 31.71 6.12 AS51PROP S&P/Asx 200 A-Reit Index 1,344.00 1,278.22 1.05 n/a 3.97 4.62 19.16 16.55 n/a 1.08 (17.30) 0.71 6.31 29.48 53.55 SPBDASXT Sp/Asxaufxintr Tr 170.60 n/a n/a n/a n/a n/a n/a n/a n/a n/a 4.25 20.06 26.31 45.68 76.88		•														•				,
AS52 S&P/Asx 300 Index 6,159.74 3,985.00 1.55 n/a 3.10 3.62 21.65 18.59 n/a 1.27 (7.29) 5.40 18.07 17.61 31.25 AS38 S&P/Asx Small Ords Index 2,895.30 7,825.34 0.37 n/a 2.51 2.97 26.90 22.46 n/a 0.35 0.45 11.84 40.51 31.71 6.12 AS51PROP S&P/Asx 200 A-Reit Index 1,344.00 1,278.22 1.05 n/a 3.97 4.62 19.16 16.55 n/a 1.08 (17.30) 0.71 6.31 29.48 53.55 SPBDASXT Sp/Asxaufxintr Tr 170.60 n/a 4.25 20.06 26.31 45.68 76.88			J, 47 J.JU	10.75%	J.J 4	11/a	11/4	0.21	1.34	11.04	1 0.01	7.33	4.01	II/a	11/4	(00.60)	(11.23)	(11.23)	(11.23)	(11.23)
AS38 S&P/Asx Small Ords Index 2,895.30 7,825.34 0.37 n/a 2.51 2.97 26.90 22.46 n/a 0.35 0.45 11.84 40.51 31.71 6.12 AS51PROP S&P/Asx 200 A-Reit Index 1,344.00 1,278.22 1.05 n/a 3.97 4.62 19.16 16.55 n/a 1.08 (17.30) 0.71 6.31 29.48 53.55 SPBDASXT Sp/Asxaufxintr Tr 170.60 n/a n/a n/a n/a n/a n/a n/a 4.25 20.06 26.31 45.68 76.88					6.159.74	3.985.00	1.55	n/a	3.10	3.62		21.65	18,59	n/a	1.27	(7.29)	5.40	18.07	17.61	31.25
AS51PROP S&P/Asx 200 A-Reit Index 1,344.00 1,278.22 1.05 n/a 3.97 4.62 19.16 16.55 n/a 1.08 (17.30) 0.71 6.31 29.48 53.55 SPBDASXT Sp/Asxaufxintr Tr 170.60 n/a n/a n/a n/a n/a n/a 4.25 20.06 26.31 45.68 76.88						•										• • •				
SPBDASXT Sp/Asxaufxintr Tr 170.60 n/a n/a n/a n/a 4.25 20.06 26.31 45.68 76.88					•	•														
•						•														
	SPBDAGVT	S&P/Asx Gov Bond Tr			170.78	n/a	n/a	n/a				n/a	n/a	n/a		4.23	20.84	26.56	46.44	76.52

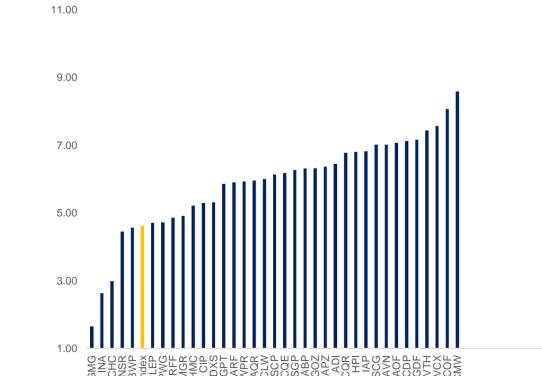




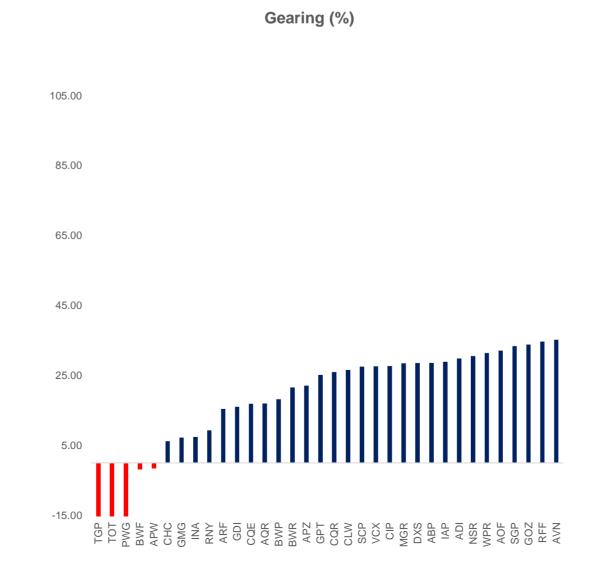


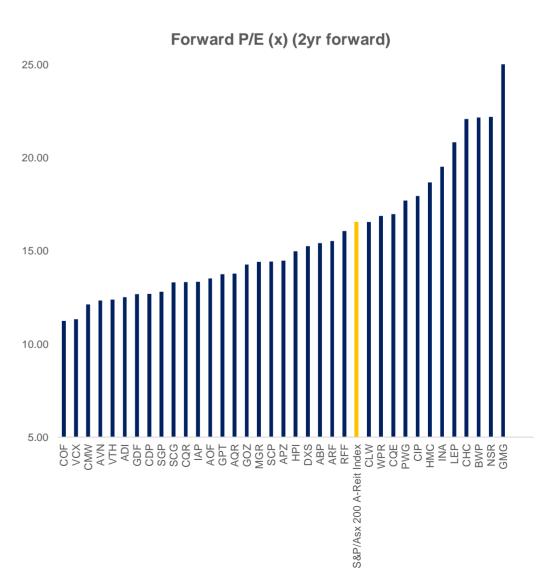






Gross Dividend Yield (%)







Monday, October 19, 2020



Comp	pany	Description
Property - A		
ABACUS PROPI	PERTY	Abacus Property Group is a diversified property investment group providing exposure to a portfolio of Commercial Office and Self Storage real estate.
AGRICULTURAL	L LAN	Agricultural Land Trust operates as a real estate investment trust. The Company focuses on the ownership of an agricultural land for the purpose of generating rental income and capital appreciation. Agricultural Land Trust serves clients in Australia.
AUSTRALIAN UI	INITY	Australian Unity Office Fund operates as a real estate investment trust. The Trust wholly owns a diversified portfolio of office properties located across Australian metropolitan and CBD markets in Sydney, Adelaide, Melbourne, Brisbane, and Canberra.
AIMS PROPERT	TY SE	AIMS Property Securities Fund operates as an investment fund. The Fund invests in properties, real estate securities, and mortgage funds. AIMS Property Securities serves customers worldwide.
ASPEN GROUP	•	Aspen Group Limited of Australia operates as a property company. The Company specializes in the investment, ownership, and management of high yielding commercial properties including tourism and caravan parks. The Group also provides fund management services. Aspen Group serves clients in Australia.
ARENA REIT		Arena REIT operates as a real estate investment trust. The Trust owns a portfolio in sectors such as childcare, healthcare, education and government tenanted facilities in Australia.
AVENTUS GROU	UP	Aventus Group operates as a real estate company. The Company owns, develops, and manages retail centers. Aventus Group serves customers in Australia.
BLACKWALL LT	TD	BlackWall Limited operates as a property funds manager. The Company, through its subsidiaries, manages, develops, and finances income producing real estate on behalf of retail, high net worth, and institutional property investors. BlackWall also provides workspace solutions that includes open plans, private/group offices, meeting rooms, and event areas to its clients.
BWP TRUST		BWP Trust operates as a real estate investment trust. The Trust invests and manages commercial properties. BWP Trust serves customers in Australia.
BLACKWALL PR	ROPER	BlackWall Property Trust is an open-ended unit trust. The Trust manages and invests in income producing real estate securities.
CARINDALE PR	ROPER	Carindale Property Trust is a development property trust which has an interest in the Westfield Shoppingtown Carindale. The Centre includes a department store-based shopping center, tavern and home and leisure center.
CHARTER HALL	L GRO	Charter Hall Group invests in and develops real estate. The Company manages real estate investment funds and develops commercial, residential, and industrial properties.
CENTURIA INDU	USTR	Centuria Industrial REIT operates as an industrial real estate investment trust. The Company's portfolio includes industrial assets situated in in-fill locations and infrastructures. Centuria Industrial serves customers in Australia.
CHARTER HLW	/ REIT	Charter Hall Long WALE REIT operates as a real estate investment trust. The Company invests in office, industrial, and retail properties that are leased to corporate and government tenants on long-term. Charter Hall Long WALE REIT conducts business in Australia.
CENTURIA OFFI	FICE	Centuria Office REIT operates as a real estate investment trust. The Company invests in commercial properties via a listed property trust, as well as owns and manages office assets. Centuria Office serves customers in Australia.
CROMWELL PR	ROPERT	Cromwell Property Group is a property and funds manager. The Company, through its subsidiary, provides funds management, property and facilities management, finance, compliance, debenture issues, and debt management.
APN CONVENIE	ENCE	APN Convenience Retail REIT operates as a real estate investment trust. The Company invests in service stations and convenience retail stores. APN Convenience Retail serves customers in Australia.
CHARTER HALL	L RET	Charter Hall Retail REIT owns a portfolio of supermarkets and shopping centers located in non-metropolitan areas throughout Australia, New Zealand and the United States.
DEXUS		Dexus provides real estate services. The Company manages and invests in a portfolio of diversified properties, including office and industrial buildings, retail shopping centers, and car parks. Dexus serves customers in Australia and New Zealand.
ELANOR RETAIL	IL PR	Elanor Retail Property Fund manages real estate investment fund. The Company invests in Australian retail property, focusing on neighborhood and sub-regional shopping centers. Elanor Retail Property Fund owns a portfolio of retail shopping centers located in New South Wales, Queensland, and Tasmania.
CHARTER HALL	L SOC	Charter Hall Social Infrastructure REIT operates as a real estate investment trust. The Company invests in social infrastructure properties, as well as provides assets and capital management services. Charter Hall Social Infrastructure serves clients in Australia and New Zealand.
GARDA PROPEI	RTY G	Garda Property Group operates as an asset management company. The Company invests in commercial offices and industrial facilities, as well as provides fund management and real estate advisory services. Garda Property Group serves customers in Australia.
GDI PROPERTY	Y GRO	GDI Property Group is an integrated, internally managed property and funds management group with capabilities in ownership, management, refurbishment, leasing and syndication of office properties.
GOODMAN GRO	OUP	Goodman Group is an integrated industrial property group. The Group has operations in Australia, New Zealand, UK, Asia and Europe. Goodman's activities include property services. The Group's property portfolio includes business parks, industrial estates, office parks and warehouse/distribution centers.
GROWTHPOINT	T PROP	Growthpoint Properties Australia Limited operates as a real estate investment trust. The Company focuses on office, residential, and industrial sectors. Growthpoint Properties Australia.
GPT GROUP		GPT Group is an active owner and manager of a diversified portfolio of Australian retail, office and industrial property assets. The Group's property portfolio include the MLC Centre, Australia Square, Rouse Hill Town Centre and Melbourne Central.
HOTEL PROPER	RTY I	Hotel Property Investments owns a portfolio of properties. The Company's properties consist of pubs, detached bottle shops and other on-site specialty stores, which are used to generate capital returns for its security holders. Hotel Property Investment's properties are located throughout Queensland and South Australia.
HOME CONSOR	RTIUM	Home Consortium provides real estate services. The Company offers leasing and development of properties. Home Consortium serves customers in Australia.
APN INDUSTRIA	A RE	APN Industria REIT operates as a real estate investment trust. The Company invests in and owns interest in real estate properties throughout Australia, focusing on industrial, technology park, and business office assets.
INVESTEC AUST	STRAL	Investec Australia Property Fund operates as a real estate investment trust. The Company focuses on investment in commercial real estate assets. Investec Australia Property Fund serves customers worldwide.
INGENIA COMM	MUNIT	Ingenia Communities Group manages, develops and invests in a portfolio of retirement village accomodation housing units.
ALE PROPERTY	Y GRP	Ale Property Group is a property trust that manages and leases pubs in Australia. The Group also has property funds management operations.
LANTERN HOTE	EL GR	Lantern Hotel Group Ltd operates a portfolio of quality hotels predominantly in NSW, Australia.
MIRVAC GROUP	Р	Mirvac Group is an integrated, diversified Australian property group comprising an investment portfolio and a development business. The Company's investment portfolio, Mirvac Property Trust, invests in and manages office, retail and industrial assets and the development business has exposure to both residential and commercial projects.
NATIONAL STO	RAGE	National Storage REIT is a Real Estate Investment Trust. The Trust owns self storage facilities in Brisbane, Sunshine Coast and Gold Coast in Queensland, Sydney Western Suburbs in New South Wales, Melbourne and Geelong in Victoria, Adelaide in South Australia, Perth in Western Australia and Hobart in Tasmania.
PRIMEWEST GR	ROUP	Primewest Group Ltd serves customers in Australia.
RURAL FUNDS	GROU	Rural Funds Group is a real estate property trust which owns Australian agricultural assets.
RNY PROPERTY	Y TRU	RNY Property Trust is a property trust. The Trust invests in office properties in the New York Tri State area of the United States.
SCENTRE GROU	OUP	Scentre Group owns and operates a portfolio of shopping centers in Australia and New Zealand. The Company's strategy is to invest in quality regional shopping centers and to invest in these assets through redevelopment, capitalizing on its vertically integrated operating platform to undertake development, design and construction, leasing, management and marketing of the centers.
SHOPPING CEN	NTRES	Shopping Centres Australasia Property Group is a real estate investment trust owning Woolworths Group anchored shopping centres and free standing retail assets.
STOCKLAND		Stockland is a diversified Australian property group. The Group develops and manages Retail centers, Residential Communities and Retirement Living assets with a focus on regional centers and outer metropolitan. Stockland also owns a portfolio of Office and Industrial assets.
360 CAPITAL GF	ROU	360 Capital Group Limited operates as a property investment and funds management group. The Company offers strategic investment and active investment and corporate real estate. 360 Capital Group serves clients in Australia.
360 CAPITAL RE	EIT	360 Capital REIT operates as a stapled entity comprising the 360 Capital Total Return Passive and the 360 Capital Total Return Active Fund. The Fund aims to provide total returns to Stapled Unit holders through selective investment and access to real estate based investment opportunities.
VICINITY CENTR	RES	Vicinity Centres retails asset and property management services. The Company offers a retail property investment and services organization involved in the ownership, management, and development of retail properties. The Company operates shopping centers across Australia.
VITALHARVEST	T FRE	Vital Freehold Trust operates is a listed investment trust incorproated in Australia. The Fund focuses on the investment of agricultural assets. The Fund will have exposure to one of the Australia's largest aggregation of citrus orchards and one of Australia's largest aggregation of berry farms.
WAYPOINT REIT	IT	Waypoint REIT operates as a real estate investment trust. The Trust ownsa portfo lio of service station and convenience properties, as well as focuses on long-term income and capital returns. Waypoint REIT serves customers in Australia
Property - G	Global	
QUATTRO PLUS	SREA	Quattro Plus Real Estate operates as a real estate investment trust. The Company focuses on investment in long term and commercial property assets, as well as offers advisory and fund management services. Quattro Plus Real Estate serves customers worldwide.
US MASTERS R	RESID	US Masters Residential Property Fund is the largest Australian-listed property trust with a primary strategy of investing in freestanding and multi-tenant US residential property in the New York metropolitan area. The Fund is focused on seeking to achieve long-term returns through a combination of income from rental yields along with potential long-term capital growth.
URW CDI		Unibail-Rodamco-Westfield operates as a real estate investment trust. The Company leases and rents building space, finances real estate investments, and renovates real estate investments, and convention-exhibition centers.
Disclaimer		

Disclaimer

This document is provided by Banyantree Investment Group (ACN 611 390 615; AFSL 486279) ("Banyantree").

The material in this document may contain general advice or recommendations which, while believed to be accurate at the time of publication, are not appropriate for all persons or accounts. This document does not take into consideration an investor's objectives, financial situation or needs. Before acting on the advice, investors should consider the appropriate for all persons or accounts. This document does not take into consideration an investor's objectives, financial situation or needs. Before acting on the advice, investors should consider the appropriate for all persons or accounts. This document is for indirectives, financial situation and needs. The material contained in this document is for indirectives, financial situation or needs. Before acting on the advice, investors should ensure the appropriate for all persons or accounts. This document is for sales purposes. The material contained in this document is for indirectives, financial situation and needs. The material contained in this document is for indirectives, financial situation and needs. The material contained in this document is for indirectives, financial situation and needs. The material contained in this document is for indirectives, financial situation and needs. The material contained in this document is for indirectives, financial situation and needs. The material contained in this document is for indirectives, financial situation and needs. The material contained in this document is for indirectives, financial situation and needs. The material contained in this document is for indirectives, financial situation and needs. The material contained in this document is for indirectives, financial situation and needs. The material contained in this document is for indirectives, financial protectives, financial protectives, financial protectives, financial protectives, financial protection and is the securities of the excurse of the succurate protection and is the first in the securities of the material contained in this document and is not in